
Energy Market Review

April 2024



ENERGY

2nd May 2024

Market Context

Prices surged up in April due to short-term outages, maintenance, and geopolitical drivers. Attacks on Ukrainian and Russian energy infrastructure and further tensions in the Middle East created unease in the market. Seasonal prices peaked mid-month demonstrating a rise of over 20%. By the end of the month, they had dropped to an increase of just over 10% as tightness of supply and geopolitical tension eased.

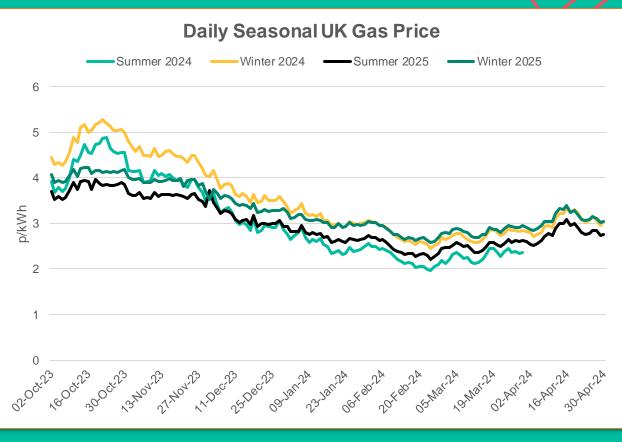
- Iran and Israel exchanged missile and drone attacks following an escalation by Israel when they attacked the Iranian consulate in Damascus killing senior Iranian military members.
- The UN have urged restraint on both sides to avoid a wider scale conflict in the Middle East. The geopolitical tension caused the market to rise but the back-and-forth seems to have ended now easing concerns.
- Attacks between Ukraine and Russia targeting energy infrastructure with Nuclear plants in danger caused further tension.
- Nyhamna, a large gas processing plant in Norway, had an unexpected outage and maintenance elsewhere impacted short-term supply.
- Below seasonal average temperatures for a large part of April increased demand exacerbating the supply issues.
- Freeport LNG in the US continues to experience issues which is limiting LNG output.
- Storage across Europe is currently at 61% vs a 5-year average of 47%.

In other news

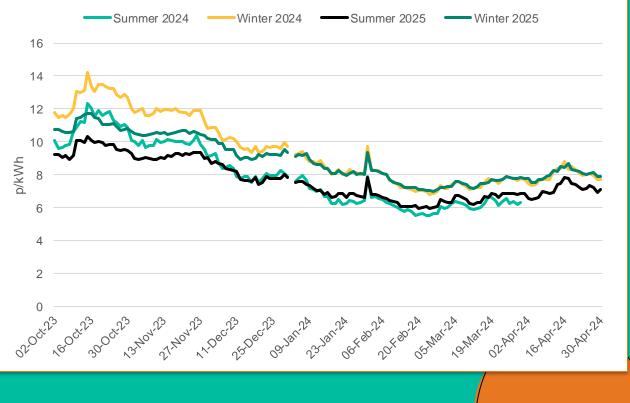
.

Cornwall Insight, the independent energy research, analytics and consulting firm, have said energy prices through to 2027 are anticipated to remain largely level before falling from 2028. Citing a reduction in gas prices reducing due to increased LNG supply and higher marginal cost fossil fuel technologies being replaced by new renewables as being the main drivers pushing prices down longer term.

Seasonal Prices



Daily Seasonal UK Baseload Electricity Price



Price Table

Price were up across the curve through April with front month gas prices rising over 30% before coming back down to end the month just over 15% higher.

Please note seasonal price comparisons are inflated as the front season has changed from Summer to Winter since the last report and winter prices are generally higher than summer.

than summer.	Month End Prices			
	Fuel	Apr-24 (p/kWh)	Mar-24 (p/kWh)	Month-on- Month Difference
Spot Prices	Gas (NBP)	2.5	2.34	7%
	Power (UK Baseload)	6.92	5.45	27%
Front Month	Gas (NBP)	2.46	2.36	17%
	Power (UK Baseload)	6.14	6.16	0%
Front Season	Gas (NBP)	3.05	2.37	29%
	Power (UK Baseload)	7.69	6.30	22%
Annual Price (Oct-23)	Gas (NBP)	3.07	2.70	14%
	Power (UK Baseload)	7.42	7.10	5%
Historical Comparison	2019 Average Front Season Price (p/kWh)		% Increase Apr-24	to
Gas (NBP)	1.64		86%	
Power (UK Baseload)	5.10		51%	

.....

Outlook

If geopolitical risk continues to diminish as we saw towards the end of April, the strong fundamental balance presents a bearish outlook for the summer months. However, unplanned outages and further ratcheting up of geopolitical tension in the Middle East or Ukraine will likely have a bullish impact on prices.




Bearish signals

- Record high storage stocks for the time of year set to continue.
- Demand destruction across heating demand and industrial sectors continue in line with EU commissions recommendations.
- Muted demand from the power sector expected.

Bullish signals

- Continuing geopolitical risk of escalation in Middle East or further attacks to energy infrastructure in Ukraine.
- Risk of unplanned outages in Norway and UK continental shelf as there are already several large planned outages for next month.
- Low LNG send out with risk continuing surrounded US exports.





ENERGY

Focusing our energy on yours

Disclaimer: The information contained in this document has been prepared in good faith by Ginger Energy and provides our views on current/future trends and outcomes, but, as with all forecasts dependent upon multiple, complex variables, there is no certainty whatsoever that our forecasts will turn out to be correct. The information may be based on licenced 3rd party data, publicly available sources, assumptions, and observable market conditions and may change without notice. No warranty, express or implied, is made as to the accuracy, correctness, fitness for purpose, completeness or adequacy of this information nor is it intended to serve as basis for any procurement decision and as such Ginger Energy shall not accept any responsibility or liability for any action taken, financial or otherwise, as a result of this information. Please note that this email is intended for the recipient only and may not be copied, reproduced, or distributed without the prior consent of Ginger Energy.

The Cloisters, 12 George Road, Edgbaston, Birmingham. B15 1NP

0345 307 3433 info@gingerenergy.co.uk www.gingerenergy.co.uk